

# The MPI Message-passing Standard Practical use and implementation (II)

SPD Course
24/02/2021
Massimo Coppola





#### **MPI** communication semantics



- Message order is not guaranteed,
  - Only communications with same envelope are nonovertaking
- Different communicators do not allow message exchange
  - Unless you consider termination by error and deadlocks forms of communication
- No fairness provided
  - You have to code priorities yourself
  - Implementations may be fair, but you can't count on that
- Resources are limited
  - E.g. Do not assume buffers are always available, allocate them explicitly
  - E.g. You shall free structures and objects you are not going to use again
  - The limits are often within the library implementation, hard to discover in advance...





## Point to point and communication buffers



- All communication primitives in MPI assume to work with communication buffers
  - How the buffer is used is implementation dependent, but you can specify many constraint
- The structure of the buffer
  - depends on your data structures
  - depends on your MPI implementation
  - depends on your machine hardware and on related optimizazions
  - shall never depend on your programming language
- The MPI Datatype abstractions aims at that





## Primitive Data types (C bindings)



MPI CHAR	char
- (treate	d as printable

(treated as printable character)

MPI\_SHORT signed short int

MPI\_INT signed int

MPI\_LONG signed long int

MPI\_LONG\_LONG\_INT

signed long long int

MPI\_LONG\_LONG (as a synonym)

signed long long int

MPI\_SIGNED\_CHAR signed char

(treated as integral value)

MPI\_UNSIGNED\_CHAR unsigned char

(treated as integral value)

MPI UNSIGNED SHORT

unsigned short int

MPI\_UNSIGNED unsigned int

MPI UNSIGNED LONG

unsigned long int

MPI\_UNSIGNED\_LONG\_LONG

unsigned long long int

MPI\_FLOAT float
MPI DOUBLE double

MPI\_LONG\_DOUBLE long double

MPI\_WCHAR wchar\_t

(ISO C standard, see <stddef.h>) (treated as printable character)

MPI\_C\_BOOL \_Bool

#### Many special bit-sized types

MPI INT8 T int8 t MPI INT16 T int16 t MPI INT32 T int32 t MPI INT64 T int64 t MPI UINT8 T uint8 t MPI UINT16 T uint16 t MPI UINT32 T uint32 t MPI UINT64 T uint64 t

#### MPI\_C\_COMPLEX float \_Complex

MPI C FLOAT COMPLEX

(as a synonym) float \_Complex

MPI C DOUBLE COMPLEX

double \_Complex

MPI\_C\_LONG\_DOUBLE\_COMPLEX long double \_Complex

MPI\_BYTE
MPI PACKED





## Datatype role in MPI



- Datatype
  - a descriptor used by the MPI implementation
  - holds information concerning a given kind of data structure
- Datatypes are opaque objects
  - Some are constant (PRIMITIVE datatypes)
  - More are user-defined (DERIVED datatypes)
    - to be explicitly defined before use, and destroyed after
- Defining/using a datatype does not allocate the data structure itself:
  - Allocation done by the host languages
  - Datatypes provide explicit memory layout information to MPI, more than the host language





## Conversion and packing



- Data type information is essential to allow packing and unpacking of data within/from communication buffers
- MPI is a linked library 
   MPI datatypes
   provide type information to the runtime
- Data types known to MPI can be converted during communication
- For derived datatypes, more complex issues related to memory layout





#### MPI\_SEND



#### MPI\_SEND(buf, count, datatype, dest, tag, comm)

IN buf initial address of send buffer

IN count number of elements in send buffer

(non-negative integer, in datatypes)

IN datatype datatype of each send buffer element

(handle)

IN dest rank of destination

IN tag message tag

IN comm communicator (handle)

The amount of transferred data is not fixed





#### MPI\_RECV



#### MPI\_RECV (buf, count, datatype, source, tag, comm, status)

OUT buf initial address of receive buffer

IN count number of elements in receive buffer

(non-negative integer, in datatypes)

IN datatype datatype of each receive buffer

element (handle)

IN source rank of source or MPI\_ANY\_SOURCE

IN tag message tag or MPI\_ANY\_TAG

IN comm communicator (handle)

OUT status status object (Status)

 The amount of received data is not fixed and can exceed the receiver's buffer size



#### Return status



- MPI\_Status structure filled in by many operations
  - not an opaque object, an ordinary C struct
  - special value MPI\_IGNORE\_STATUS (beware!!)
  - known fields: MPI\_SOURCE, MPI\_TAG, useful for wildcard Recv, as well as MPI\_ERROR
  - additional fields are allowed, but are not defined by the standard or made openly accessible
  - Example: the actual count of received objects
- MPI\_Get\_count(MPI\_Status \*status, MPI\_Datatype datatype, int \*count)
  - MPI primitive used to retrieve the number of elements actually received





## The NULL process



- MPI\_PROC\_NULL
  - Rank of a fictional process
  - Valid in every communicator and point-to-point
  - Communication will always succeed
  - A receive will always receive no data and not modify its buffer





## **Derived datatypes**



- Abstract definition
  - Type map and type signature
- Program Definition
  - MPI constructors
- Local nature
  - They are not shared
  - In communications, type signatures and type maps for the data type used are checked
  - Need to be consolidated before use in communication primitives ( MPI\_Commit )





#### MPI TYPE CONSTRUCTORS



- Typemap & typesignatures
- Rules for matching Datatypes
- Size and extent
- Contiguous
- Vector
  - Count, blocklen, stride example
  - Row, column, diagonals (exercises)
  - Multiple rows
  - Stride<blocklen, negative strides</li>
- Examples: composing datatypes
- Hvector
- Indexed
- Hindexed
- Standard send and recv: any\_tag, any\_source
- Send has modes, recv can be asymmetric, both can be incomplete



## Typemaps and type signatures



- A datatype is defined by its memory layout
  - as a list of basic types and displacements
- Typemap

```
TM = \{(type_0, disp_0), ..., (type_{n-1}, disp_{n-1})\}
```

$$TS = \{(type_0), ..., (type_{n-1})\}$$

- Each type; is a basic type with a known size
- Size = the sum of sizes of all type;
- Extent = the distance between the earliest and the latest byte occupied by a datatype
- Rules for matching Datatypes





## Typemaps and type signatures

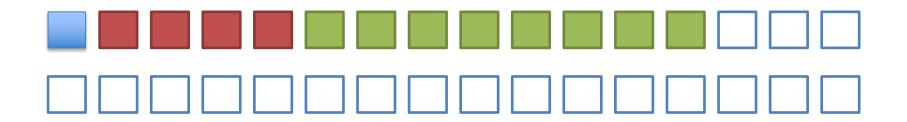


Type map

$$TM = \{(byte, 0), (int, 1), (double, 5)\}$$

$$TS = \{(byte), (int), (double)\}$$

- Size = 1+4+8=13
  - Note that we are assuming a 32 bit architecture here!
- Extent = 13





## Typemaps and type signatures

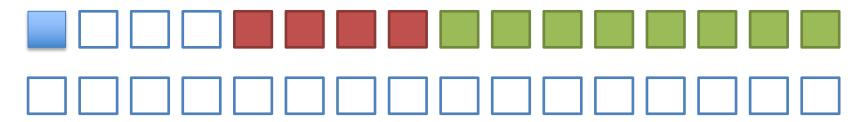


- Your compiler will likely add aligning constraints to basic types: let's assume ints are word aligned, and doubles are double-word aligned
- Type map

$$TM = \{(byte, 0), (int, 4), (double, 8)\}$$

$$TS = \{(byte), (int), (double)\}$$

- Size = 1+4+8 = 13
- Extent = 16
- You need the padding for code execution, but you want to leave padding out of communication buffers
  - E.g. when sending large arrays of structures
  - Data packing and unpacking is automated in MPI







## Matching rules for datatypes



- Typemaps are essential for packing into the communication buffer, and unpacking
- datatype in a send / recv couple must match
  - Datatypes are local to the process
  - Datatype descriptors (typemaps) may be passed among processes by MPI routines (but that's not mandatory per the standard)
  - What really counts is the type signature
    - Do not "break" primitive types
    - "holes" in the data are dealt with by pack /unpack
- Datatype typemaps can have repeats
  - Disallowed on the receiver side!





## Datatypes: shake before use!



- Before looking at the the core primitive for defining new derived datatypes, remember
- MPI\_TYPE\_COMMIT(datatype)
  - Mandatory before every actual use of a datatype!
  - Consolidates the datatype definition, making it permanent
  - Enables the new datatype for use in all non-datatype defining MPI primitives
    - e.g. commit before a point to point or a collective
  - May compile internal information needed to the MPI library runtime
    - e.g.: optimized routines for data packing & unpacking
- MPI\_TYPE\_FREE(datatype)
  - Free library memory used by a datatype that is no longer needed
  - Be sure that the datatype is not currently in use!





## **Contiguous Datatype**



int MPI\_Type\_contiguous(int count,
 MPI\_Datatype oldtype,
 MPI\_Datatype \*newtype)

- Create a plain array of identical elements
- No extra space between elements
- Overall size is count\* number of elements





## **Contiguous Datatype**



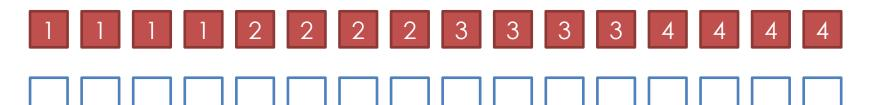
```
MPI_Datatype mytype;
MPI_Type_contiguous( 4, MPI_INT, &mytype);
MPI_Type_commit(mytype)
```

Type map

$$TM = \{(int, 0), (int, 4), (int, 8), (int, 12), \}$$

$$TS = \{ (int), (int), (int), (int) \}$$

- Size = 16
- Extent = 16







## **Vector Datatype**



int MPI\_Type\_vector(int count, int blocklength,
 int stride, MPI\_Datatype oldtype,
 MPI\_Datatype \*newtype)

- Create a spaced array (a series of contiguous blocks with space in between)
- Count = number of blocks
- Blocklength = number of items in each block
- Stride = distance between the start of each block
- The size unit is the size of the inner datatype





#### **Vector Datatype**




```
MPI_Datatype mytype;
MPI_Type_vector(4, 2, 4, MPI_BYTE, &mytype);
MPI_Type_commit(mytype)
```

Type map

```
TM = {(byte, 0), (byte, 1), (byte, 4), (byte, 5), (byte, 8), (byte, 9), (byte, 12), (byte, 13)}
```

- Type signature
   TS = { (byte), (byte), (byte), (byte), (byte), (byte), (byte), (byte)}
- Size = 8
- Extent = 13





## **Vector Datatype**



- What if stride is less than the blocklength?
- What if the stride is zero?





## **Hvector datatype**



int MPI\_Type\_create\_hvector(
 int count, int blocklength, MPI\_Aint stride,
 MPI\_Datatype oldtype, MPI\_Datatype
 \*newtype)

- Create a vector of block with arbitrary alignment
- Same as the vector but:
  - The stride is an offset in bytes between each block starts
- Many other datatypes have an "H version" where some parameters are in byte units





#### **HVector Datatype**



```
MPI_Datatype mytype;
MPI_Type_hvector(3, 2, 9, MPI_INT, &mytype);
MPI_Type_commit(mytype)
```

- Type map
   TM = {(int, 0), (int, 4), (int, 9), (int, 13), (int, 18), (int, 22)}
- Type signature  $TS = \{ (int), (int), (int), (int), (int) \}$
- Size = 24
- Extent = 26
- 1 1 1 2 2 2 2 3 3 3 3 4 4 4
- 4 5 5 5 6 6 6 6 6



#### Indexed datatype



```
int MPI_Type_indexed(
  int count, int *array_of_blocklengths,
  int *array_of_displacements,
```

MPI\_Datatype oldtype,MPI\_Datatype \*newtype)

- Blocks of different sizes
- Count is a number of blocks
- Length and position (w.r.t. structure start!) are specified for each block
- All in units of the inner datatype
- Some uses for this datatype: triangular matrixes, arrays of contiguous lists, reordering data structure blocks (e.g. matrix rows) as we communicate



## **Hindexed Datatype**



```
int MPI_Type_create_hindexed(
  int count, int array_of_blocklengths[],
  MPI_Aint array_of_displacements[],
```

MPI\_Datatype oldtype, MPI\_Datatype \*newtype)

- Same as Indexed, but block positions are given in bytes
- Enhanced flexibility in memory layout



## Struct Datatype



MPI\_TYPE\_CREATE\_STRUCT (count, array\_of \_blocklengths, array\_of \_displacements, array\_of \_types, newtype)

IN count number of blocks (non-negative integer)

 also number of entries in arrays array\_of \_types, array\_of \_displacements and array\_of \_blocklengths

IN array\_of \_blocklength elements in each block (array of non-negative integer)

IN array\_of \_displacements byte displacement of each block (array of integer)

OUT newtype new datatype (handle)





#### Struct Datatype




```
typedef struct {
    int a; char b[2]; double c
}
```

- Assuming 32 bit words, double-word aligned doubles etc...
- Type map

```
TM = \{(int, 0), (char, 5), (char, 6), (double, 8)\}
```

```
TS = \{ (int), (char), (char), (double) \}
```

- Size = 14
- Extent = 16





#### MPI TYPE CONSTRUCTORS



- Typemap & typesignatures
- Rules for matching Datatypes
- Size and extent
- Contiguous
- Vector
  - Count, blocklen, stride example
  - Row, column, diagonals (exercises)
  - Multiple rows
  - Stride<blocklen, e.g. negative offsets</li>
- Examples: composing datatypes
- Hvector
- Indexed
- Hindexed
- Struct
- A simple tool to display MPI typemaps: MPIMap http://computation.llnl.gov/casc/mpimap/



#### **Exercises**



- Start preparing for the lab sessions
  - Install a version of MPI which works on your O.S.
    - OpenMPI (active development)
    - LAM MPI (same team, only maintained)
    - MPICH (active development)
  - Check out details that have been skipped in the lessons (read man pages and the docs)
    - How to run programs, how to specify the mapping of processes on machines (Usually it is a file listing all available machines)
    - How to check a process rank, act on the rank
  - Read the first chapters of the Wilkinson-Allen
    - Write a minimal program that runs and initializes MPI, run it with NP>3
    - Write at least a simple program that uses MPI\_Comm\_World, has a small fixed number of processes and communications and run it on your laptop
    - E.g. a trivial ping-pong program with 2 processes





#### Reference Texts



- MPI standard Relevant Material for 2<sup>nd</sup> lesson
  - Chapter 3:
    - section 3.2 (blocking send and recv with details)
    - section 3.3 (datatype matching rules and meaning of conversion in MPI)
  - Chapter 4: sections with the specific datatype constructors discussed



